INTRO AND CAMPAIGN OVERVIEW

**ACCESSING FILES** 

**CO-BRANDING FILES** 

**SAVING FILES** 

**POSTING FILES** 

# Intro and campaign overview

Maine Bankers Association is excited to launch the "Find Yourself in Banking" campaign, a statewide recruitment effort encouraging younger audiences in Maine to consider a career in banking. The majority of assets will be used by Maine Bankers Association to promote this effort and we welcome member banks to share it on their own pages or co-brand graphics for individual posting.

We appreciate you, our member banks, and we know that you will share the responsibility to build a positive experience around the Maine Bankers Association brand. PRIMARY HORIZONTAL LOGO

# MAINE BANKERS Association

HORIZONTAL LOGO ALTERNATIVES





PRIMARY STACKED LOGOS





STACKED LOGO ALTERNATIVES



MAINE BANKERS





INTRO AND CAMPAIGN OVERVIEW

**ACCESSING FILES** 

**CO-BRANDING FILES** 

**SAVING FILES** 

**POSTING FILES** 

# Intro and campaign overview

To the right is the color palette for the Find Yourself In Banking campaign as well as acceptable fonts to use within the campaign.

#### MAINE BANKERS COLOR PALETTE

CMYK: 94, 79, 48, 51 HEX: #13283f CMYK: 67, 35, 0, 0 HEX: #548fcb

CMYK: 43, 35, 35, 1 HEX: #979898

#### **SECONDARY COLORS**

CMYK: 52, 97, 33, 15 HEX: #7e2763

CMYK: 39, 52, 0, 0 HEX: #9f82bc CMYK: 2, 26, 97, HEX: #f8be1e

CMYK: 87, 35, 63, 19 HEX: #107063

CMYK: 35, 0, 36, ( HEX: #a7d7b5 CMYK: 46, 31, 62, 5 HEX: #8e9571

#### **FONTS**

# Gibson

Primary font. All weights used. This font can be found at fonts.adobe.com.

## PERMANENT MARKER

Secondary or accent font. This font can be found at fonts.adobe.com.



INTRO AND CAMPAIGN OVERVIEW

**ACCESSING FILES** 

**CO-BRANDING FILES** 

**SAVING FILES** 


**POSTING FILES** 

### **Accessing files**

If you wish to co-brand any of our available social graphics for the "Find Yourself in Banking" campaign, the design files can be accessed at mainebankers. com/member-resources. You will be asked to enter your unique username and password that is assigned to you by MBA.

You will be able to download a .zip file containing Adobe Illustrator (.ai) files and links that you may need to re-link when opening the document for the first time. All fonts used are Adobe fonts and will need to be activated through fonts.adobe.com.

In order to edit these files, you will need access to Adobe Illustrator, which is an Adobe Creative Suite design program. More information can be found at adobe.com/ illustrator.



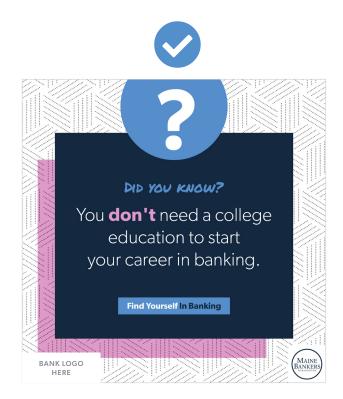


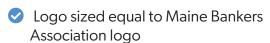
### **Co-branding files**

These co-branding guidelines illustrate the correct usage of the Maine Bankers Association identity as it appears in partnership relationships when producing materials.


If you use the design files to develop cobranded graphics to share as social posts, here are a few guidelines to follow:

- Place your institution logo into the file by going to File > Place. Select the logo file of your institution and resize as necessary.
- Do not move the placement of, scale, rotation, or colors of the MBA logo as set in the co-branding design files.
- Add your logo opposite of the MBA logo in the same orientation and scale so they are of equal size.
- Always leave .25" of clear space around the MBA logo as illustrated to the right.
- Match the color version of your bank's logo to the MBA's logo in any given asset (For example, use an all-white logo if the MBA logo is set in white. Use a color version if the MBA logo is used in color.)





- Logo background set to white to match Maine Bankers Association logo
- Logo is spaced appropriately from the Maine Bankers Association logo



- Logo sized greater than Maine Bankers
  Association logo
- Logo background set to a color and does not match the Maine Bankers Association logo
- Logo too close to the Maine Bankers
  Association logo



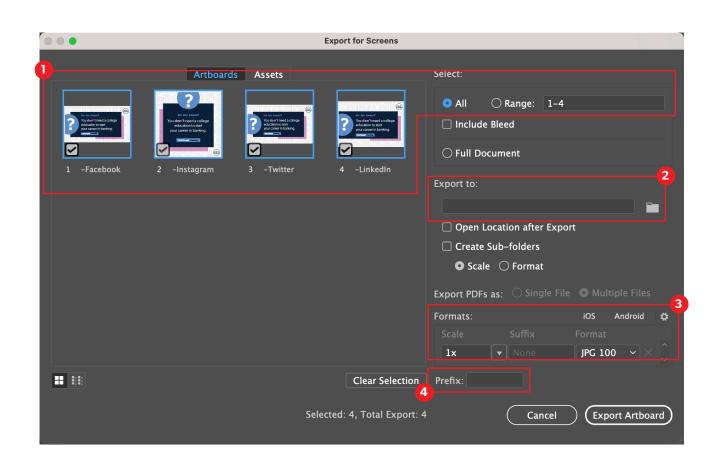
**POSTING FILES** 

### **Saving files**

When saving your file, please use the following export method in Adobe Illustrator: File > Export > Export For Screens.

When that dialog box appears you will see the screen to your right.

- 1. Check off the boxes of the platforms you need this graphic for (ie. Facebook, Instagram, etc.)
- 2. Select the folder you would like these assets saved to. To do this, click the folder icon.
- 3. Make sure the scale is set to 1x and the format is JPG 100.
- 4. Add a prefix to the file name if you want to place text within the file name before "-Facebook. jpg". For example, if you type in the prefix box "MBA-HolidaysOff-Social", when the facebook file is exported, the file would be named "MBA-HolidaysOff-Social-Facebook.jpg"
- 5. Once these steps are completed, click Export Artboard.





### **Posting files**

When posting, make sure that you post the appropriately sized graphic for the platform. For example, graphics sized for Facebook will have "Facebook" in the file name as an indicator.

Please tag Maine Bankers Association in all posts.

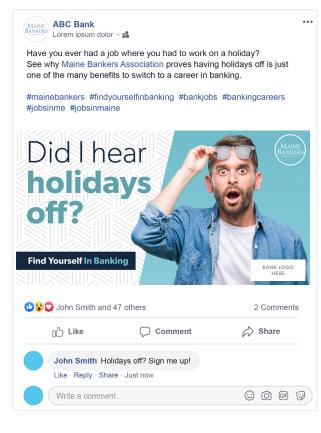
#### Suggested hashtags:

- #mainebankers
- #findyourselfinbanking
- #bankjobs
- #bankingcareers
- #jobsinme
- #jobsinmaine

### **Questions?**

Contact us at (207) 791-8400 mainebankers.com





- Correctly sized artwork
- Engaging copy
- ✓ Tagged Maine Bankers Association
- Appropriate hashtag use





- Incorrectly sized artwork
- ⊗ No copy
- Did not tag Maine Bankers Association
- 🕴 No hashtag use

